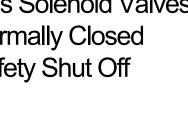


# **AGS-GSV**

# Gas Solenoid Valves Normally Closed Safety Shut Off









120VAC Power Input



**UL Listed** 

Also Available



**Normally Closed** Safety Shutoff



1/2" to 2" NPT **Available For This** Model Various Other Sizes

## **Standards**







# **Product Overview**

The AGS range of normally closed, electrically operated gas valves provide safety shut down over combustible gas such as natural (Methane) and LP (Liquefied petroleum). Closed when de-energized, open when energized.

These valves are suitable for CSD-1 applications along with on/off control on water heaters, atmospheric boilers, roof top make up air units, power burners and commercial kitchen ranges.

Add manual re-set by incorporating an AGS control or panic button.

### Features

- Zero Differential
- 0-5 PSI Max Working Pressure
- 110V AC
- 1/4" Inlet & Outlet Ports
- Visual Power Indication
- Body: Die Cast Aluminum
- Max Temp: 140F
- Min Temp: 5F

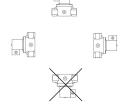
## Sizes Available

Valve Size " (inch) NPT	AGS Part Number 0-5PSI		
1/2"	AGS-GSV12		
3/4"	AGS-GSV34		
1"	AGS-GSV1		
1+1/4"	1/4" AGS-GSV114		
1+1/2" AGS-GSV112			
2"	AGS-GSV2		

### **Outdoor Installation:**

Add -WP Suffix for Water / Rain proof cover Add - EN Suffix for Polycarbonate enclosure

# **Mounting Position**



Metal shoe construction of the diaphragm allows for vertical installation, with less damage from debris and over pressure.

voltage and should be in the open position.



Power LED Indicator

# **Approvals**

UL YIOZ Automatic Shut Off Valves File MH64653 Complies with: AGA CSA/ANSI Z21.21-CGA6.5 FM CSD-1 Acceptable



### **WARNING**

If the flow is not in the same direction of arrow, valve may not shut off.

# **Technical Information:**





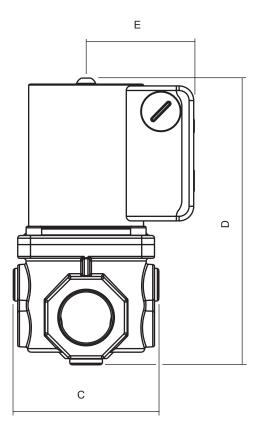
Capacity
CFH at Pressure Drop of 1-Inch Water Column.

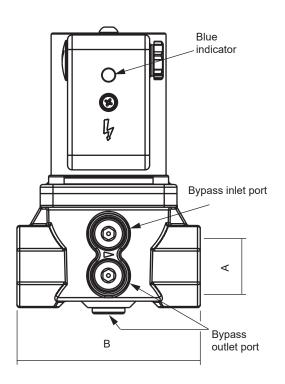
Size	M3/per/Hr	CFH	BTU/hr	
0-5PSI				
1/2"	6.4	226	226,014	
3/4"	14.8	523	522,657	
1"	16.7	590	589,755	
1+1/4"	38.5	1,360	1,369,615	
1+1/2"	47.1	1,663	1,663,320	
2"	66.7	2,355	2,355,488	

### **Current Draw**

Pipe Size (Inch)	110Vac / 5PSI
1/2" - 3/4" - 1"	0.160A
1+1/4"	0.160A
1+1/2"	0.35A
2"	0.41A

### **Dimensions**





Size (Inch)	A	В	С	D	E
1/2"	1/2"	3.62"	3.00"	6.14"	2.32"
3/4"	3/4"	3.62"	3.00"	6.14"	2.32"
1"	1"	3.94"	3.15"	6.22"	2.32"
1-1/4"	1-1/4"	5.87"	4.53"	8.50"	2.80"
1-1/2"	1-1/2"	5.87"	4.53"	8.50"	2.80"
2"	2"	6.69"	5.59"	9.06"	3.00"

Find out more

# **American Gas Safety LLC**

www.americangassafety.com

Head office:

6304 Benjamin Road, Suite 502, Tampa, FL 33634

Tel: (727) 608-4375

Email: info@americangassafety.com



