

AGSCH4CO-TWA Mini Merlin Datasheet

Combined Natural Gas & Carbon Monoxide Monitor





Product Overview



The AGS Mini Merlin CH4CO-TWA is a dual gas sensor designed and tested to UL standards for the purpose of monitoring levels of Natural Gas - Methane (CH4) and Carbon Monoxide (CO) in the air.

If there is a dangerous build-up of gas or unsafe levels of carbon monoxide at the sensor, this device can shut off fuel supplies or power supplies via gas valves and/or electrical contactors. On board relays can interrupt appliances built in safety circuits such as fan proving switch or louver proving switch.

This device has a manual reset button, as well as audible and visual alarm - it can also be integrated with a Building Management Systems and fire alarm control panels. Meets the TWA guidelines for Carbon Monoxide (CO) & Natural Gas (NG).

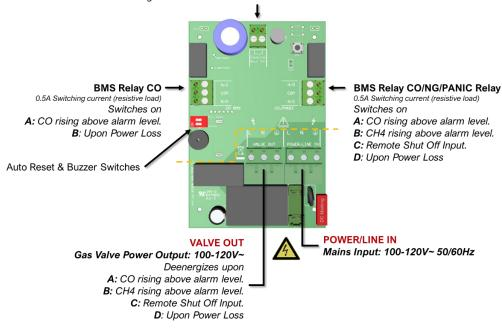
General							
Model:		Mini Merlin CH4CO TWA					
Target Gases:		Methane/Natural Gas & Carbon Monoxide					
Size: (H x W x D)		5.95 x 4.37 x 1.97" (151 x 111 x 50mm)					
Housing Material:		ABS PA765 (Flame Rating UL94 V-1)					
Mounting:		Safe Zone - Indoor use - Wall Mounted					
Weight:		12.24oz (0.347kg)					
Display:		1.8" TFT					
Visual Indicators:		TFT visual. Green: Normal; Yellow: Pre-Alarm; Red: Alarm					
Audible Alarm:		85db					
Buttons:		Multi-Function – Initial Start / Reset / Circuit Test					
Power Consumption:		3W max					
AC Power:		100-120V~ 50/60Hz					
Internal Fuse:		Anti-Surge 3.15A 250Vac					
Overvoltage Category:		II					
Volt Free BMS relay output:		0.5A switching current (resistive load)					
Ingress Protection:		Not Formally Evaluated					
Operating:		-10 ~ 50°C / 14 ~ 122°F 30 ~ 80% RH (non-condensing)					
Storage:		-25 ~ 50°C / -13~122F° up to 95% RH (non-condensing)					
Wiring		Min. 18-22AWG					
Electrical Safety and		UL61010-1/2012/R:2019-07. UL2075 R:2013-02 Gas and Vapor Detectors and Sensors.					
Electromagnetic Compatibility		CAN CSA C22.2 No. 61010-1-12/A1:2018-11 / EMC EN 61326-1:2013					
Sensor Specification		▲ Rising Alarm ▼Falling alarm *EOL – Expected Operational Life					
Gas Sensor	Indicating Range	Steps	Response (t90)	Recovery (t10)	Alarm: 1 (Pre alarm warning)	Alarm: 2	*EOL (Years)
Electrochemical Sensors							
Carbon Monoxide (CO)	0-999ppm	1	<60s	<60s	▲20ppm	▲ 20ppm @ 2 hours / 50ppm @ 1 hour / 100ppm @ 10 minutes / 300ppm @ 1 min.	7
Semiconductor Sensors							
Methane (CH4)	0-20% LEL	0.1	<30s	<30s	▲8% LEL	▲ 10% LEL	10



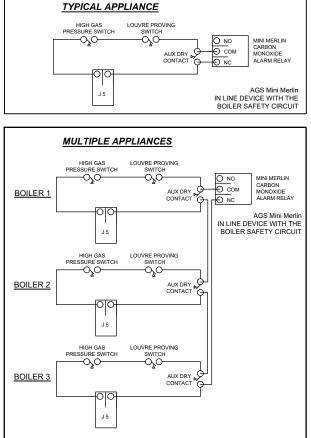
Circuit Board Overview

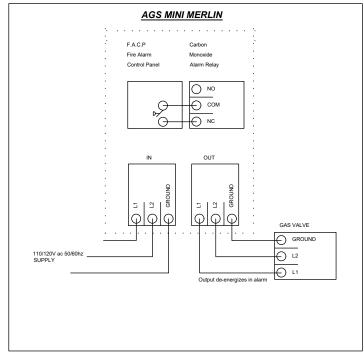
REMOTE SHUT OFF Open / Close Circuit Connector

Shuts off gas valve if external devices are activated i.e. fire alarm etc.



Wiring Examples





Find out more

American Gas Safety LLC

www.american gas safety.com

Head office:

6304 Benjamin Road, Suite 502, Tampa, FL 33634

Tel: (727) 608-4375

Email: info@americangassafety.com

